

# TCCAGE2MHR096HP-C | DATASHEET

# High power multi mirror system for 1"sensors, C-mount











## **SPECIFICATIONS**

## **Optical specifications**

Magnification		0.136
Sensor size <sup>1</sup>	(mm x mm)	14.2 x 7.5
FOV (diameter x height) <sup>2</sup>	(mm x mm)	16.0 x 55.1
Min sensor size		1"
wf/N <sup>3</sup>		16
Depth of field <sup>4</sup>		44.8

# **Mechanical specifications**

Mount		C
Phase adjustment <sup>7</sup>		Yes
Length	(mm)	347.0
Width	(mm)	179.0
Height	(mm)	452.5
Mass	(g)	7047

## **Environment**

Operating temperature	(°C)	0-40
Storage temperature	(°C)	0-50
Operating relative humidity	(%)	20 - 85, non-condensing
Installation		Indoor use only

## **Eye safety**

Dial, aroun (CELEN C2471,2010)	Fyanant
Risk group (CEI EN 62471:2010)	Exempt

#### **KEY ADVANTAGES**

# 90° lateral imaging

the 4 orthonormal views allow visualization of object features that are hidden when looked at from the top

#### Long and thin object inspection

the characteristic aspect ratio of the four image segments perfectly fits long and thin objects

#### **Built-in illumination**

the device also incorporates two different light sources, for back and direct illumination

#### Suitable for measurement

the telecentric optics makes this module perfect for any multiplemeasurement application.

TCCAGE is an integrated optomechanical system designed to fully inspect and measure parts from the side without any need of rotation. Four orthonormal views of an object are provided by a bitelecentric lens through an array of mirrors.

- 1 Recommended sensor. Different sensor sizes may cause incomplete images
- Maximum sample diameter in each of the four views and maximum sample height with the recommended sensor.
- Working f/N: the real f/N of a lens in operating conditions. Lenses with reduced aperture can be supplied on request.
- <sup>4</sup> At the limits of the depth of field, the image can still be used for measurements. For a very sharp image, however, only half of the depth of field should be considered. Pixel size used for calculation is 3.45
- <sup>5</sup> Tolerance  $\pm$  2 %.
- Drop to 50% intensity @ 25°C.
- <sup>7</sup> Indicates the availability of an integrated camera phase adjustment feature

#### **COMPATIBLE PRODUCTS**

## Full list of compatible products available here.



A wide selection of innovative machine vision components.



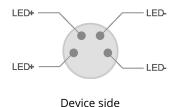
# **Electrical specifications of coaxial light**

the state of the s	U	
Light color, peak wavelength		white, 6500K
Supply voltage <sup>5</sup>	(V)	-
Max continuous current	(A)	-
Typical pulse voltage	(V)	30
Max pulse current	(A)	10
Peak power consumption	(W)	300
Max duty cycle	(%)	1
Max pulse duration	(ms)	1
Estimated MTBF <sup>6</sup>	(hours)	50000
Cable length	(mm)	-
Connector		M8
Included cables		CBLT003

# **Electrical specifications of ring light**

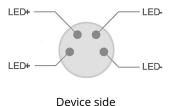
-		
Light color, peak wavelength		white, 6500K
Supply voltage <sup>5</sup>	(V)	-
Max continuous current	(W)	-
Typical pulse voltage	(V)	28
Max pulse current	(A)	10
Peak power consumption	(W)	280
Max duty cycle	(%)	1.5
Max pulse duration	(ms)	1
Estimated MTBF <sup>6</sup>	(hours)	50000
Cable length	(mm)	0.3
Connector		M8
Included cables		CBLT003

#### **COAXIAL LIGHTING PINOUT**



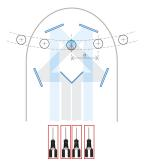
Function	Cable color
LED +	Brown
LED +	White
LED -	Blue
LED -	Black

## **RINGLIGHT PINOUT**



Function	Cable color
LED +	Brown
LED +	White
LED -	Blue
LED -	Black

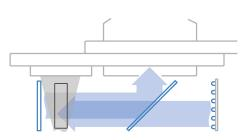
## **WORKING PRINCIPLE AND ADDITIONAL INFO**



partially overlapped, obtaining complete cov-right above the object. This port can be used to light illumination. erage of the object lateral surfaces.

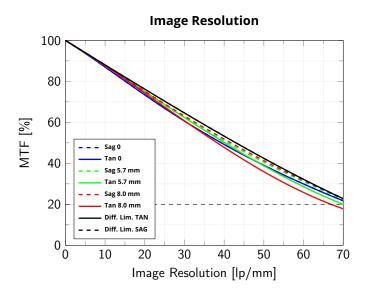


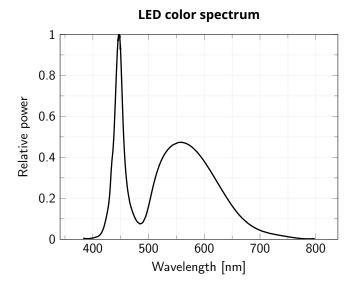
inspect the top of the part using an additional lens and camera system.



The four views are equally spaced by 90° and TCCAGE is provided with an extra port placed TCCAGE series integrates both direct and back-







Modulation Transfer Function (MTF) vs. Image Resolution, wavelength range  $486\ nm$  -  $656\ nm$  from the centre to to the corner of images sensor